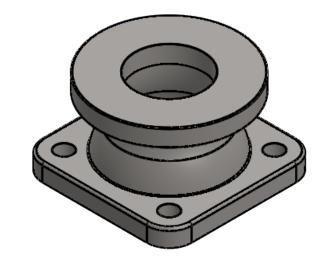
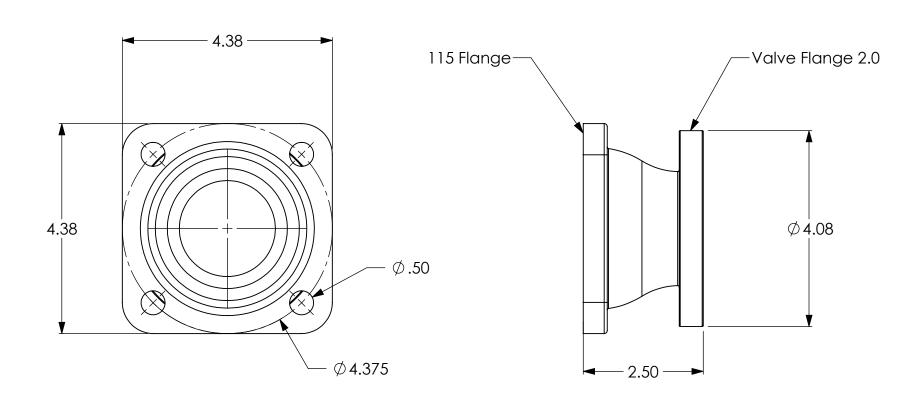
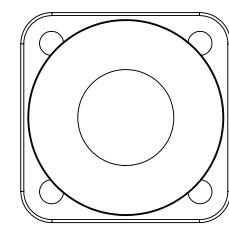
## NOTES:

1. MATERIAL: AISI 304 STAINLESS STEEL.







DRAWING NOTES UNLESS
OTHERWISE SPECIFIED
1 411 11 1 1 1 1

- OTHERWISE SPECIFIED

  1. All dimensions are in inches.

  2. Do not scale drawing.

  3. Decimal Tolerance X.XX = +/- 0.01

  4. Decimal Tolerance X.XXX = +/- 0.05

  5. Fractional Tolerance X/X = +/- 1/16

  6. Angle Tolerance: 0.5 degrees

APPROXIMATE WEIGHT (LBS) 3.67

THE INFORMATION CONTAINED IN THIS DRAWING IS THE SOLE PROPERTY OF FIRE PROGRAMS, LLC. ANY REPRODUCTION IN PART OR AS A WHOLE WITHOUT THE WRITTEN PERMISSION OF FIRE PROGRAMS, LLC IS PROHIBITED.

STAMS SOFTWARE

6405 SW 38th St, Bldg 200 Ocala, FL 34474 Phone: 800.327.7638 www.fireprograms.com

Cstg 115 x VIv S 2.0

500187

SHEET SCALE 1:2 SHEET DATE 1 of 1 1/8/2020

revisions			
REV.	DATE	DESCRIPTION	
Α	2/6/2018	Initial Release	
В	1/8/2020	Decreased Overall Height.	

C:\FP Engineering\BradE\Solidworks\Valve Flange Swivel\ 500187 Cstg 115 x VIv S 2.0 Reference Wednesday, January 08, 2020